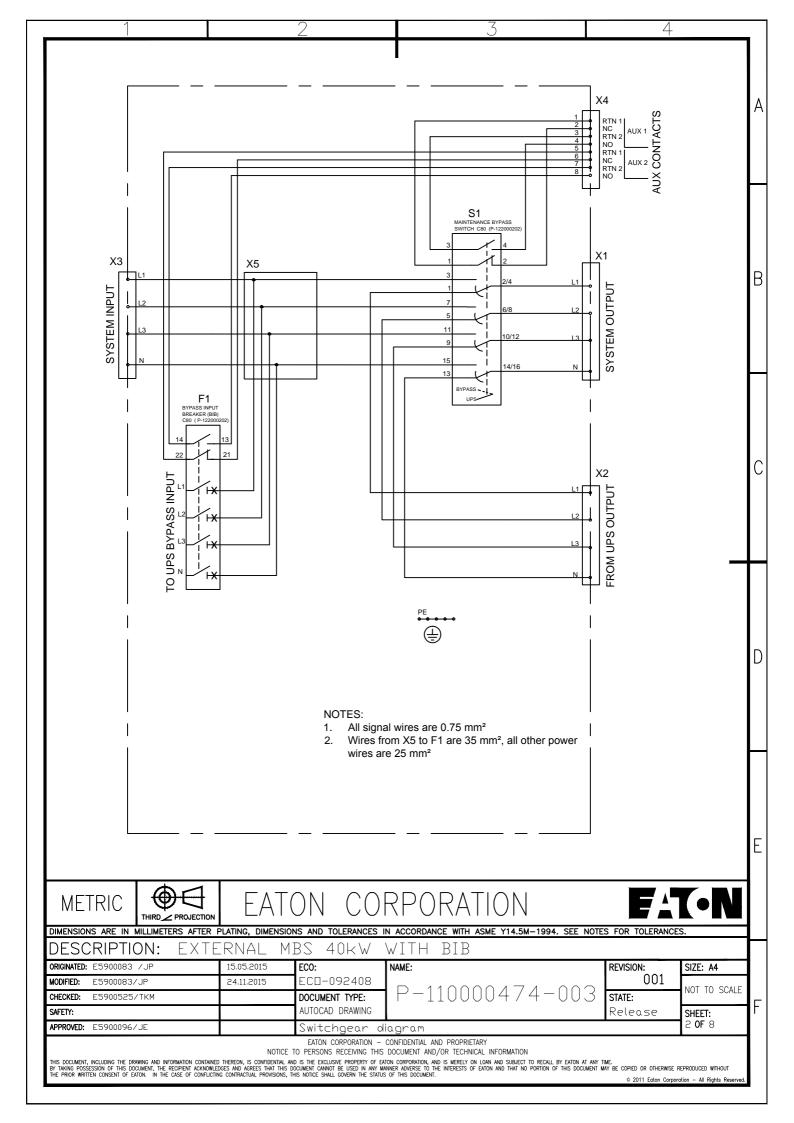
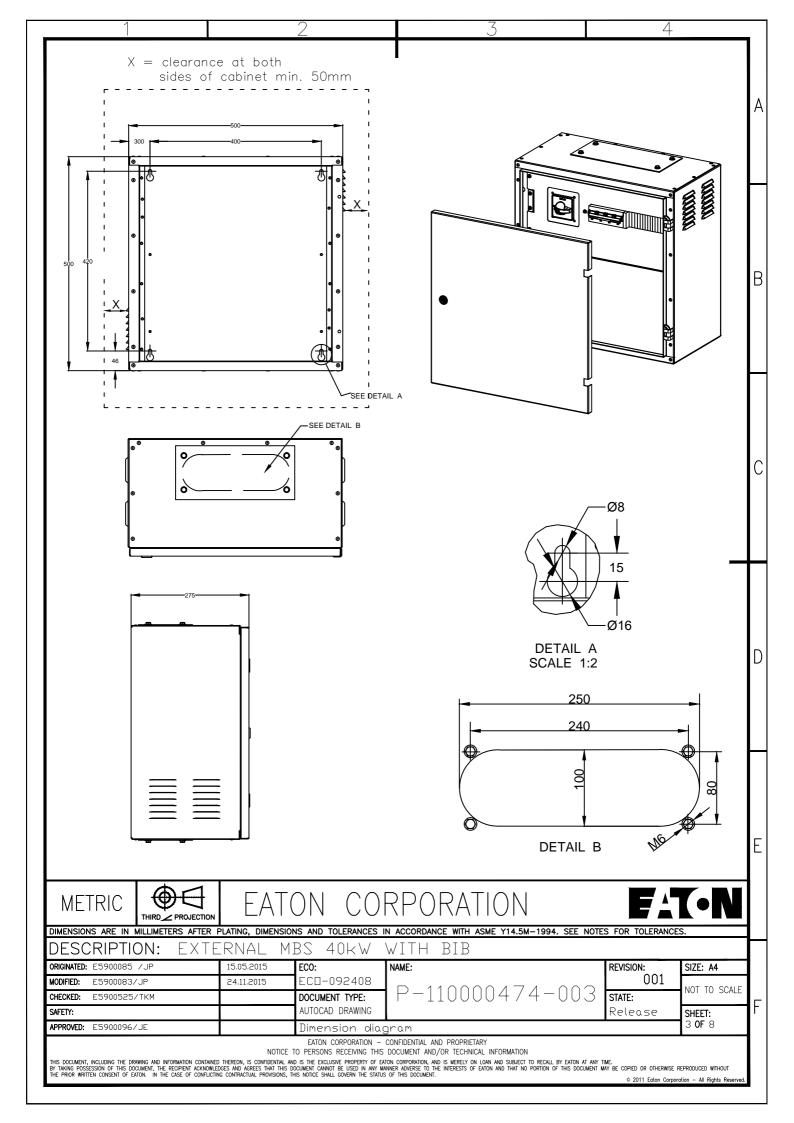
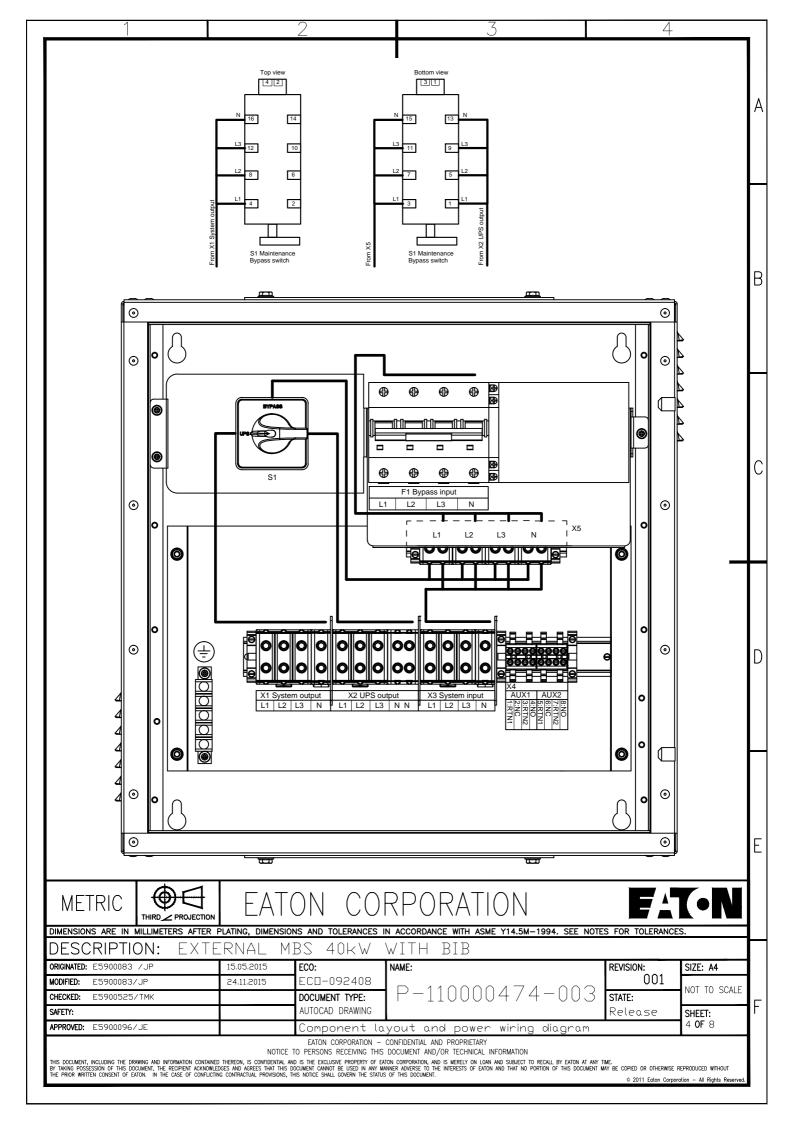
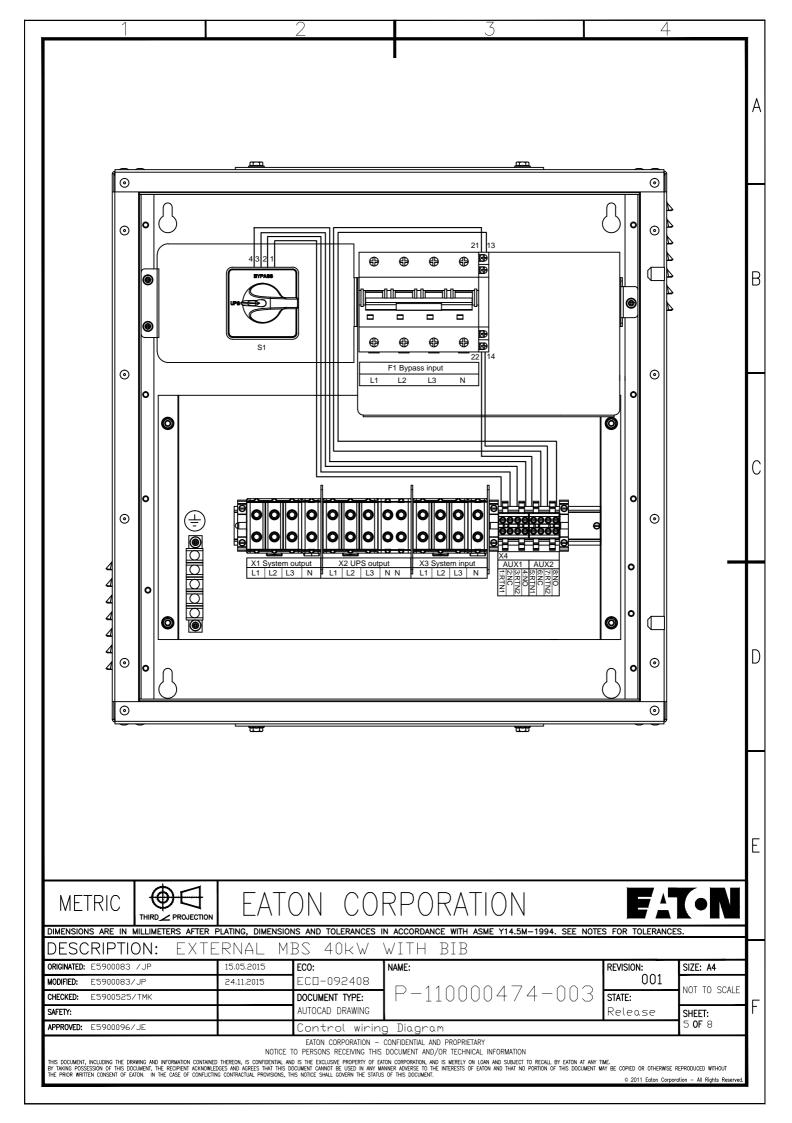
1			2		3		_
				1			
							F
							-
							E
E	XTER	NAL I	MBS 4(okw wi	TH BYI	PASS	
			IPUT B	REAKE	7		
	Prod	luct nu	mber: P	-105000)045-0(03	
							(
							+
							٢
							E
METRIC		EAT	on cof	RPORATI	ON	F A	T•N
dimensions are in a DESCRIPTIC	MILLIMETERS AFTER	R PLATING, DIMENSIO		i accordance with asm √ITH BIB	E Y14.5M-1994. SEE	NOTES FOR TOLERAN	CES.
ORIGINATED: E5900083 MODIFIED: E59000837 CHECKED: E59005257	ΕY	15.05.2015 24.11.2015	ECO: ECO-092408 DOCUMENT TYPE:	name: P-110000)474-00	REVISION: 001 STATE:	SIZE: A4 NOT TO SCALE
CHECKED. E39003237 SAFETY: APPROVED: E59000967			AUTOCAD DRAWING Common sheet		/ I / I UU	C SIAIL: Release	SHEET: 1 OF 8
THIS DOCUMENT, INCLUDING THE DRA BY TAKING POSSESSION OF THIS DOC THE PRIOR WRITTEN CONSENT OF FA	WING AND INFORMATION CONTA JUMENT, THE RECIPIENT ACKING		TO PERSONS RECEIVING THIS	ONFIDENTIAL AND PROPRIETARY DOCUMENT AND/OR TECHNICAL I IN CORPORATION, AND IS MERELY ON LOAN NER ADVERSE TO THE INTERESTS OF EATON OF THIS DOCUMENT.		AT ANY TIME. CUMENT MAY BE COPIED OR OTHERWIS	SE REPRODUCED WITHOUT
<u> </u>						© 2011 Eaton Co	poration — All Rights Reserved.









A TECHNICAL SPECIFICATION TYPE PLATE, SAMPLE STANDAR IEC, SPECIFICATION B0 A TECHNICAL SPECIFICATION B0 Standard IEC, Separation B0 Instruction B Instruction B <	1		7	
STANARD EC/E (9:49-2) 80 MAIS TH-S, W/2H-N-PFR, BU/400/415 // C.		Z	3 4	1
1. Normal Voltage UL 302/402/415 V. 2. Normical Current Vam. 22.A 3. Machinum Current Vam. 22.A 4. Normical Temperature T mit ±0.°C 5. Operating Temperature T mit ±0.°C 7. Power displation L A * * * 8. Electrical Wring AC L A * * * 1. Encoder Constant P * · · · N 9. Operating Temperature L A * * 1. Power displation L A * * 1. Electrical Wring AC L A * * 2. Installation P * L 3. Advance Total P * L 2. Installation D * * 3. Advance Total P * L 2. Installation D * * 3. Advance Total P * L 2. Installation D * * 3. Advance Total P * L 3. Advance Total P * L 3. Advance Total P * L	STANDARD IEC/EN 61439-2	2		
2. Normind Current Umay 22, 28, 28, 4 Umay 22, 28, 4 Umay 22, 4 4. Normind Frequency Umay 22, 28, 4 Umay 22, 4 Umay 22, 4 Umay 22, 4 6. Current capability Umay 22, 4 Umay 22	· ·			A
4. Normal Frequency fb 52/200, Hz 5. Operating remperture T max 40, °C 6. Current targability T max 40, °C 7. Power dissipation P =	_	I _{nA} 61/58/56 A	FAT•N	
5. Operating Temperature Gurrants (cobility Tearmal B Tearmal (cobility Tearmal B Tearmal (cobility (cobility (cobility) B Tearmal (cobility) (cobility) (cobility) (cobility) (cobility) (cobility) (cobility) (cobility) (cobility) (cobility) (cobility) (cobility) (cobility) (cobility) (cobility) (cobility) (cobility) (cobility) (cobility) (cobility) (cobility) (cobility) (cobility) (cobility) (cobility) (cobility) (cobility) (cobility) (cobility) (cobility) (cobility) (cobility) (cobility) (cobility) (cobility) (cobility) (cobility) (cobility) (cobility) (cobility) (cobility) (cobility) (cobility) (cobility) (cobility) (cobility) (cobility) (cobility) (cobility) (cobility) (cobility) (cobility) (cobility) (cobility) (cobility) (cobility) (cobility) (cobility) (cobility) (cobility) (cobility) (cobility) (cobility) (cobility) (cobility) (cobility) (cobility) (cobility) (cobility) (cobility) (cobility) (cobility) (cobility) (cobility) (cobility) (cobility) (cobility) (cobility) (cobility) (cobility) (cobility) (cobility) (cobility) (cobility) (cobility) (cobility) (cobility) (cobility) (cobility) (cobility) (cobility) (cobility) (cobility) (cobility) (cobility) (cobility) (cobility) (cobility) (cobility) (cobility) (cobility) (cobility) (cobility) (cobility) (cobility) (cobility) (cobility) (cobility) (cobility) (cobility) (cobility) (cobility) (cobility) (cobility) (cobility) (cobility) (cobility) (cobility) (cobility) (cobility) (cobility) (cobility) (cobility) (cobility) (cobility) (cobility) (cobility) (cobility) (cobility) (cobility) (cobility) (cobility) (cobility) (cobility) (cobility) (cobility) (cobility) (cobility) (cobility) (cobility) (cobility) (cobility) (cobility) (cobility) (cobility) (cobility) (cobility) (cobility) (cobility) (cobility) (cobility) (cobility) (cobility) (cobility) (cobility) (cobility) (cobility) (cobility) (cobility) (cobility) (cobility) (cobility) (cobility) (cobility) (cobility) (cobility) (cobility) (I _{max} _72_A		
b. Current capability b. (1.4.4.4.4.4.4.4.4.4.4.4.4.4.4.4.4.4.4.4	5. Operating Temperature			
Dynamical The Section Section 1 The Sectio		l∞ 10 kA *)		
8. Electrical Wiring AC I. Electrical Wiring AC Li I. Solo-Up fue PE B CONSTRUCTION OF SWITCHGEAR 1. Encleaure Class PEN B CONSTRUCTION OF SWITCHGEAR 1. Encleaure Class PEN B Construction Will mounting Coloring entry Sufficient Will mounting B Coloring entry	Dynamical	"l _{pk} kA	Un: 380/400/415V WEIGHT: 25kg	
LC: 10kA HC: 10kA LC: 10				
B Made in Finland CONSTRUCTION OF SWITCHGEAR Image: Switch Geals 1. Enclosure Close (IP 21) Image: Switch Geals 2. Installation Image: Switch Geals Wall mounting Image: Switch Geals A. Color Image: Switch Geals Common color RAL7035 Image: Switch Geals Cuttor of the Geals Image: Switch Geals Color mounting Image: Switch Geals Code matrix	5			
B Made in Finland CONSTRUCTION OF SWITCHGEAR Image: Switch Geals 1. Enclosure Close (IP 21) Image: Switch Geals 2. Installation Image: Switch Geals Wall mounting Image: Switch Geals A. Color Image: Switch Geals Common color RAL7035 Image: Switch Geals Cuttor of the Geals Image: Switch Geals Color mounting Image: Switch Geals Code matrix		N X PF M		В
1. Enclosure Closs IP 21 Image: Section 1 Image:	В	PEN		
	CONSTRUCTION OF	SWITCHGEAR		
	Outfield location		1. Back-up fuse required for system input 80A gG	┝
Surficial B 4. S. Additional door B J. Additional door C Lock-up C 4. Color Continion color RAL7035 C Custom color RAL7035 C Color Color Color Custom color RAL7035 C Color material specification Color material Color material Color material Color material Color material Color material Color handle Color material Color handle Color material Color handle Color Color handle Color Handle Color handle Color Handle Color handle Color Color	2. Installation			
3. Additional door Color Lock-up Color Common color RAL7035 Color Custom color Eaton dwg B 5. Cobling entry B Bottom entry B Coble U/Loo 450/750 Coble U/Loo 450/750 Coble U/Loo A50/750 Cover material B C Customate ELECTRICAL INFORMATION 1. MAINS Th-S-S IT B 2. LOAD POWER EATON CORPORATION 1. MAINS P IT B DESCRIPTION: EXTERNAL MBS 40-KW WITH BIB DESCRIPTION: EXTERNAL MBS 40-KW WITH BIB ORIONALE ESO0037 //P P-110000474-003 STRE: STRE: STRE: NOCLOP DRAWING STRE: STRE: STRE: STRE: DIMENSIONS AND TOLERA		X		
Lock-up	Floor mounting		5.	
Common color RAL7035 Cabling entry Bottom color RAL7035 Cabling entry Bottom color RAL7035 Cabling entry Bottom entry Bottom entry Conduit ent				C
Custom color Eaton dwg S. Cobling entry W Top entry W B. Cobling entry W Conduit flange of coble W C. Material specification M Coble material SOC - handle Coble material SOC - handle Cover material SOC - handle Cover material Boor handle	4. Color			
5. Cobling entry 164700509-001 Image: Coblementry Image: Coblementry 8. Moterial specification Image: Coblementry Image: Coblementry Image: Coblementry 9. Moterial specification Image: Coblementry <				
Bottom entry Image: Conduit flogge of cable 6. Material specification Image: Conduit flogge of cable Coble waterial specification Source waterial specification Coble waterial specification Image: Conduit flogge of cable Other demand Image: Conduit flogge Other demand Image: Conduit flogge 7. Handle location Image: Conduit flogge Image: Conduit flogge Image: Conduit flogge C CUSTOMER ELECTRICAL INFORMATION Image: Conduit flogge 1. MAINS Image: Conduit flogge Image: Conduct flogge EATON CORPORATION 2. LOAD POWER S P	5. Cabling entry 164	700509-001		
6. Material specification Cole material 90% H07V2-K IV Coble material 90% H07V2-K IV IV <td< td=""><td>Bottom entry</td><td>X</td><td>_</td><td>┝</td></td<>	Bottom entry	X	_	┝
	6. Material specification	_		
Cover material	Cable material <u>90°</u> Cable U/Uo 450			
7. Handle location Door handle C CUSTOMER ELECTRICAL INFORMATION 1. MAINS TN-C-S IT IT 2. LOAD POWER S p.f. KVA p.f. KWA METRIC EXTERNAL MBS 40kW WITH BIB GROMMED: ES900083/JP E4112015 ECCD-092408 P-110000474-003	Cover material <u>—</u>			
C CUSTOMER ELECTRICAL INFORMATION C CUSTOMER ELECTRICAL INFORMATION MAINS MIN-C-S T C C C C C C C C C C C C				D
C CUSTOMER ELECTRICAL INFORMATION 1. MAINS TN-C-S IT IT 2. LOAD POWER S IT KVA IT IT 2. LOAD POWER S IT KVA p.f. KW p.f. It DIMENSIONS ARE IN MULTIMETERS AFTER PLATING, DIMENSIONS AND TOLERANCES IN ACCORDANCE WITH ASME Y14.5M-1994. SEE NOTES FOR TOLERANCES. DESCRIPTION: EXTERNAL MBS 40kW WITH BIB ORIGINATED: ESS000837./JP ISS2215 ECO: ORIGINATED: ESS000837./JP ISS2205 ECO: ORIGINATED: ESS000837./JP ISS2205 ECO: ORIGINATED: ESS000837./JP ISS2205 ECO: ORIGINATED: ESS000837./JP ISS2205 ECO: OPCOMENT TRADUCTION: EXTERNAL MODINE: ES9000837./JP ISS2205 ECO: ORIGINATED: ES9000837./JP ISS2205 ECO: ORIGINATED: ES9000837./JP ISS2205 ECO: ORIGNO CORROBATION <td></td> <td></td> <td></td> <td></td>				
C CUSTOMER ELECTRICAL INFORMATION 1. MAINS IN-C-S <				
1. MAINS TN-C-S T T T T T T T T T T T T T T T T T T T T T T T T T T T T T T T T T T T T T T T T T T T T T T T T T T T T T T T T T T T T T T T T T T T T T T T T T T T T T T T T T T T T T T T T T T T T T T T T T T T T T T T T T T T T T T T T T T T T <	-			
IN-S IT 2. LOAD POWER S				
2. LOAD POWER \$	1. MAINS	TN-S 🗵		
PKW p.fKW p.fKW METRIC PERFORMETOR PERFORMETOR PERFORMETOR DIMENSIONS ARE IN MILLIMETERS AFTER PLATING, DIMENSIONS AND TOLERANCES IN ACCORDANCE WITH ASME Y14.5M-1994. SEE NOTES FOR TOLERANCES. DESCRIPTION: EXTERNAL MBS 40kW WITH BIB ORINNEED: E59000837.JP 24.11.2015 ECCI-092408 Phone: 001 NOT TO SCALE REFT: AUTOCAD DRAWING AUTOCAD DRAWING P-110000474-003 REFT: AUTOCAD DRAWING AUTOCAD DRAWING PORPRETARY Intel to presons receive and information SHEETY AUTOCAD DRAWING EXTON CORPORATION - CONFIDENTIAL AND PROPRIETARY Intel to presons receive and information SHEETY AUTOCAD DRAWING SUBJECT TO RESONS RECEIVED AND PROPRIETARY Intel to presons receive and information SHEETY IN AUTOCAD DRAWING AND RECEIVED AND SHEET TO REMAIN AND SHEET TO REMAIN AND SHEET TO REMAIN AND AND SHEET TO REMAIN AND AN AN INC. Concurrent, inclusion the downow and information in the presons receiver and presons receiver and any INC. Concurrent, inclusion the downow and information and the presons receiver anding and any INC. Concurent, incl				
METRIC EATON CORPORATION EATON CORPORATION DIMENSIONS ARE IN MILLIMETERS AFTER PLATING, DIMENSIONS AND TOLERANCES IN ACCORDANCE WITH ASME Y14.5M-1994. SEE NOTES FOR TOLERANCES. DIMENSIONS ARE IN MILLIMETERS AFTER PLATING, DIMENSIONS AND TOLERANCES IN ACCORDANCE WITH ASME Y14.5M-1994. SEE NOTES FOR TOLERANCES. DESCRIPTION: EXTERNAL MBS 40kW WITH BIB ONIGINATED: ES900083 / JP 15.05.2015 ECC: MODIFIED: ES900083 / JP 24.11.2015 ECC-092408 P-110000474-003 SIZE: Af 001 STATE: Release SHEET: AUTOCAD DRAWING General information DESCRIPTION: ES900096/JE DOCUMENT TYPE: DOCUMENT AND/OR TECHNICAL INFORMATION NETN: AUTOCAD DRAWING AUTOCAD DRAWING General information COMPORTION - CONFIDENTIAL AND PROPRIETARY NOTE TO PERSONS RECEIVING THIS DOCUMENT AND/OR TECHNICAL INFORMATION MEN DOCUMENT, NELLONG THE DRAWING AND INFORMENTIAL MOND NOTIFIENT HEE CONFIDENCE, SCONFIENTIAL AND ENDING THE DRAWING AND INFORMATION ON AND INFORMATION AND INFORMAT	2. LOAD POWER			
METRIC EATON CORPORATION EATON CORPORATION DIMENSIONS ARE IN MILLIMETERS AFTER PLATING, DIMENSIONS AND TOLERANCES IN ACCORDANCE WITH ASME Y14.5M-1994. SEE NOTES FOR TOLERANCES. DESCRIPTION: EXTERNAL MBS 40kW WITH BIB ORIGINATED: ESTERNAL MBS 40kW WITH BIB NAME: 001 SIZE: A4 MODIFIED: ESTERNAL DOCUMENT TYPE: 001 SIZE: A4 NOT TO SCALE SAFETY: AUTOCAD DRAWING DOCUMENT TYPE: 001 STATE: SIZE: A4 NOT TO SCALE APPROVED: ES9000967.JE General information Conformation STATE: SIZE: A4 NOT TO SCALE SIZE: A4 NOT TO SCALE SIZE: A4 NOT TO SCALE SIZE: A4 SIZE: A4 NOT TO SCALE SIZE: A4 NOT TO SCALE SIZE: A4 SIZE: A4 NOT TO SCALE SIZE: A4 NOT TO SCALE SIZE: A4		p.f		
THIRD PROJECTION LINTO THE OTHER OTHE				E
THIRD PROJECTION LINTO THE OTHER OTHE				
THIRD PROJECTION LINTO THE OTHER OTHE		EATON C		
DESCRIPTION: EXTERNAL MBS 40kW WITH BIB ORIGINATED: E5900083 / JP 15.05.2015 ECO: NAME: OIl SIZE: A4 MODIFIED: E5900083 / JP 24.11.2015 ECO=092408 P-110000474-003 REVISION: SIZE: A4 NOT TO SCALE KAFETY: AUTOCAD DRAWING DOCUMENT TYPE: AUTOCAD DRAWING P-110000474-003 STATE: SHEET: 6 OF 8 APPROVED: E5900096/JE General information CONFIDENTIAL AND PROPRIETARY NOT TO SCALE SHEET: 6 OF 8 MICH DOCUMENT, INCLUDING THE DOCUMENT, THE RECIPIES OND ARESE THAT THE DOCUMENT AND ORE CERTING AND INFORMATION OND INFORMATION ONTAINED THEREON, IS CONFIDENTIAL AND THE EXCLUSIVE PROPERTY OF EXAMOL ARE OFFERED OR OTHERWISE REPRODUCED WITHOUT SHORE STATE SHEET: 6 OF 8				
ORIGINATED: E5900083 / JP 15.05.2015 ECO: NAME: REVISION: SIZE: A4 MODIFIED: E5900083/JP 24.11.2015 ECO=-092408 P-110000474-0003 BODY NOT TO SCALE NOT TO SCALE SAFETY: AUTOCAD DRAWING AUTOCAD DRAWING General information STATE: NOT TO SCALE SHEET: 6 OF 8 SHEET: 5 OF EATON NOT FEILING ROMANTION SHEET: 6 OF 8 SHEET:				-
MODIFIED: E5900083/JP 24.11.2015 ECD-092408 P-110000474-003 O01 NOT TO SCALE CHECKED: E5900525/TKM DOCUMENT TYPE: AUTOCAD DRAWING P-110000474-003 STATE: NOT TO SCALE SAFETY: AUTOCAD DRAWING General information SHEET: 6 OF 8 APPROVED: E5900096/JE General information SHEET: 6 OF 8				
CHECKED: E5900525/TKM DOCUMENT TYPE: FILOUDUUU///4/4000 STATE: Release SHEET: General information SAFETY: AUTOCAD DRAWING General information 6 OF 8 SHEET: 6 OF 8 APPROVED: E5900096/JE General information 6 OF 8 SHEET: 6 OF 8 Information - CONFIDENTIAL AND PROPRIETARY NOTICE TO PERSONS RECEIVING THIS DOCUMENT AND/OR TECHNICAL INFORMATION THIS DOCUMENT, INCLUDING THE DRAWING AND INFORMATION CONTAINED THEREON, IS CONDECTIVE, AND SHEET TO RECALL BY EATON AT ANY THE. BY TAMOR POSSESSION OF THIS DOCUMENT, THE RECIPIES OF EATON AND IS THE SUGGED AND AREES THAT THIS DOCUMENT AND OPERTURE ON SPECIFIC ON EATON AND THAT NO PORTION OF THIS DOCUMENT, THE RECIPIES ON AND THE SUGGED AND AREES THAT THIS DOCUMENT AND AND IS WEEKEY OF EATON AND THAT NO PORTION OF THIS DOCUMENT MAY BE COPIED OR OTHERWISE REPRODUCED WITHOUT		24.11.2015 ECD-09240	8 001	
APPROVED: E5900096/JE General information 60F8 EATON CORPORATION - CONFIDENTIAL AND PROPRIETARY NOTICE TO PERSONS RECEIVING THIS DOCUMENT AND/OR TECHNICAL INFORMATION THIS DOCUMENT, INCLUDING THE DRAWING AND INFORMATION CONTAINED THEREON, IS CONFIDENTIAL AND IS THE EXCLUSIVE PROPERTY OF LATON OPPORTION, AND IS URREY ON LOAN AND SUBJECT TO RECALL BY EATON AT ANY TIME. BY TAKING POSSESSION OF THIS DOCUMENT, THE REOPIENT ACKNOWLEDGES AND ARREST THAT THIS DOCUMENT THE DOCUMENT AND/OR THE INSTRUCT ON THAT NO PORTION OF THIS DOCUMENT ACKNOWLEDGES AND ARREST THAT THIS DOCUMENT THE DOCUMENT AND INFORMATION CONTAINED THEREON, IS CONFIDENTIAL AND IS THE EXCLUSIVE PROPERTY OF LATON COMPORATION, AND IS URREY ON LOAN AND SUBJECT TO RECALL BY EATON AT ANY TIME. BY TAKING POSSESSION OF THIS DOCUMENT, THE REOPIENT ACKNOWLEDGES AND ARREST THAT THIS DOCUMENT AND ONE THAT NO PORTION OF THIS DOCUMENT AND YMAN PROPERTY OF LATON COMPORATION OF THIS DOCUMENT AND YMAN PROPERTY OF LATON COMPORATION OF THIS DOCUMENT AND YMAN PROPERTING FOR THIS DOCUMENT AND YMAN PROPERTY OF LATON COMPORATION OF THIS DOCUMENT AND YMAN PROPERTY OF LATON COMPORATION OF THIS DOCUMENT AND YMAN PROPERTY OF LATON COMPORATION OF THE DOCUMENT AND THAT NO PORTION OF THIS DOCUMENT AND YMAN PROPERTY OF LATON COMPORATION OF THIS DOCUMENT AND YMAN PROPERTY OF LING THE INTERESTS OF FLATON AND THAT NO PORTION OF THIS DOCUMENT AND YMAN PROPERTY OF LING PUBLICAL PORTION OF THIS DOCUMENT AND YMAN PROPERTY OF LING PUBLICAL PORTION OF THE DOTION OF THIS DOCUMENT AND YMAN PROPERTY OF LING PUBLICAL PORTION OF THIS DOCUMENT AND THAT NO PORTION OF THIS DOCUMENT AND YMAN PROPERTY OF LING PUBLICAL PORTION OF THIS DOCUMENT AND YMAN PUBLICAL PORTION OF THIS DOCUMENT AND THAT NO PORTION OF THIS DOCUMENT AND YMAN PUBLICAL PORTION PUBLICAL PORTION OF THIS DOCUMENT AND THAT YMAN PUBLICAL PORTION OF THIS DOCUMENT AND YMAN PUBLICAL PORTION OF THIS DOCUMENT AND THAT YMAN PUBLICAL PORTION OF THIS DOCUMENT AND THAT YMAN PUBLICAL PORTION OF THIS DOCUMENT AND THAT YMAN PUBLICAL PORTION OF THI				F
NOTICE TO PERSONS RECEIVING THIS DOCUMENT AND/OR TECHNICAL INFORMATION THIS DOCUMENT, INCLUDING THE DRAWING AND INFORMATION CONTAINED THEREON, IS CONFIDENTIAL AND IS THE EXCLUSIVE PROPERTY OF FATON COPPORATION, AND IS MERELY ON LOAN AND SUBJECT TO RECALL BY EATON AT ANY TIME. BY TAKING POSSESSION OF THIS DOCUMENT, THE RECIPIENT ACKNOWLEDGES AND ARRESS THAT THIS DOCUMENT ANY MANNER ADVERSE TO THE INTERESTS OF EATON AND THAT NO PORTION OF THIS DOCUMENT ACKNOWLEDGES AND ARRESS THAT THIS DOCUMENT ANY MANNER ADVERSE TO THE INTERESTS OF EATON AND THAT NO PORTION OF THIS DOCUMENT MAY BE COPIED OR OTHERWISE REPRODUCED WITHOUT THE PROPER WRITELY CONSENT OF CASES OF CASH THIS PROJECTIVE STALL AND A SHALL DEPENDENT.				
		NOTICE TO PERSONS RECEIVING	THIS DOCUMENT AND/OR TECHNICAL INFORMATION	
	THIS DOCUMENT, INCLUDING THE DRAWING AND INFORMATION CONTAIN BY TAKING POSSESSION OF THIS DOCUMENT, THE RECIPIENT ACKNOW THE PRIOR WRITTEN CONSENT OF EATON. IN THE CASE OF CONFLIC	ILU IHEREON, IS CONFIDENTIAL AND IS THE EXCLUSIVE PROPERT LEDGES AND AGREES THAT THIS DOCUMENT CANNOT BE USED IN JTING CONTRACTUAL PROVISIONS, THIS NOTICE SHALL GOVERN THE		

1	2 3 4	
Turn	UPS from NORMAL MODE to MECHANICAL BYPASS	
1.	The start position is following:	А
2. 3.	Use UPS display to turn the UPS on internal static bypass mode. Remember to verify the transfer before proceeding the next step. Turn the MBS (S1) to bypass position to bypass UPS:	В
4. 5.	Use UPS display to turn UPS OFF. Turn the UPS Battery Breaker (CB1) if not automatically tripped and UPS Rectifier Input Switch (S1) to OFF position.	С
6.	Turn OFF the BIB (F1) to disconnect UPS from bypass and rectifier	
7.	Bypass mode Bypass mode BYPASS ON UPS OFF Use the external isolator to isolate the UPS rectifier input before	D
METRIC	maintenancing the UPS, unless the UPS is supplied from a single feed. Image: A standard state of the test of the test of tes	E
DIMENSIONS ARE IN MILLIMETERS DESCRIPTION:	AFTER PLATING, DIMENSIONS AND TOLERANCES IN ACCORDANCE WITH ASME Y14.5M-1994. SEE NOTES FOR TOLERANCES. EXTERNAL MBS 40kw WITH BIB	
ORIGINATED: E5900083 / JP MODIFIED: E5900083/JP CHECKED: E5900525/TKM SAFETY:	15.05.2015 ECO: NAME: REVISION: SIZE: A4 24.11.2015 ECD-092408 P-110000474-003 To scale DOCUMENT TYPE: AUTOCAD DRAWING P-110000474-003 STATE: NOT TO SCALE Image: Autocad Drawing Image: Autocad Drawing State: State: State: Image: Autocad Drawing Image: Autocad Drawing State: State: State: Image: Autocad Drawing Image: Autocad Drawing State: State: State: Image: Autocad Drawing Image: Autocad Drawing State: State: State: Image: Autocad Drawing Image: Autocad Drawing State: State: State: Image: Autocad Drawing Image: Autocad Drawing State: State: State: Image: Autocad Drawing Image: Autocad Drawing State: State: State:	F
THIS DOCUMENT, INCLUDING THE DRAWING AND INFORMA BY TAKING POSSESSION OF THIS DOCUMENT, THE RECIP THE PRIOR WRITTEN CONSENT OF EATON. IN THE CASE	NOTICE TO PERSONS RECEIVING THIS DOCUMENT AND/OR TECHNICAL INFORMATION TON CONTAINED THEREON, IS CONTRETING, AND IS THE EXCLUSIVE PROPERTY OF EATON CORPORATION, AND IS WEELLY ON LOAN AND SUBJECT TO RECALL BY EATON AT ANY TIME. IN ACKNOWLEDGES AND ARGEST THAT THIS DOCUMENT CANNOT BE USED IN ANY MANNER AUVERSE TO THE INTERESTS OF EATON AND THAT NO PORTION OF THIS DOCUMENT MAY BE COPIED OR OTHERWISE REPRODUCED WITHOUT OF CONFLICTING CONTRACTUAL PROVISIONS, THIS NOTICE SHALL GOVERN THE STATUS OF THIS DOCUMENT. 0 2011 Editon Corporation - All Rights Reserved.	

1	2 3 4
Turn	UPS from MECHANICAL BYPASS to NORMAL MODE
1.	The start position is following:
	Bypass mode S1 BYPASS ON UPS OFF
2.	Turn ON the BIB (F1) to connect Bypass and rectifier input to UPS:
	BYPASS ON UPS OFF
3.	Use the external isolator to restore rectifier feed to the UPS, unless the UPS is supplied from a single feed.
4.	Turn the UPS Battery Breaker (CB1) and UPS Rectifier Input Switch (S1) to ON position.
5.	Use UPS display to transfer the UPS to static bypass and give "Start Module" command to start the UPS(s) to "ready "-state.
	-Make sure the UPS is not displaying any alarms or notices. -You may verify the output voltage from the meters screen of the display.
6.	Turn the MBS (S1) to UPS position to switch the output to UPS:
7.	Use UPS display to transfer the UPS to normal mode (Give "Go Online"- command in the "Controls"-menu). Verify the UPS is running in "Normal"-mode, green LED is lit, status is displayed "Online" and no alarms are present.
DIMENSIONS ARE IN MILLIMETE	EATON CORPORATION EATON
DESCRIPTION: ORIGINATED: E5900083 /JP	EXTERNAL MBS 40kw WITH BIB 15.05.2015 ECO: NAME: REVISION: SIZE: A4 24.11.2015 FCII-092408 NAME: 001
MODIFIED: E5900083/JP CHECKED: E5900525/TKM SAFETY:	DOCUMENT TYPE: P-110000474-003 STATE: NOT TO SCALE AUTOCAD DRAWING P-110000474-003 STATE: Release SHEET: F
APPROVED: E5900096/JE THIS DOCUMENT, INCLUDING THE DRAWING AND INF BY TAKING POSSESSION OF THIS DOCUMENT, THE THE PRIOR WRITTEN CONSENT OF EATON. IN THE	EATON CORPORATION - CONFIDENTIAL AND PROPRIETARY NOTICE TO PERSONS RECEIVING THIS DOCUMENT AND/OR TECHNICAL INFORMATION ORMATION CONTANED THERECUP. IS CONDENTIAL AND 5 THE EXCLUSIVE PROPERTY OF EATON ADD IN USAN USAN USAN USAN USAN USAN USAN USA